

22-23 Climate Survey for Campus-based Staff

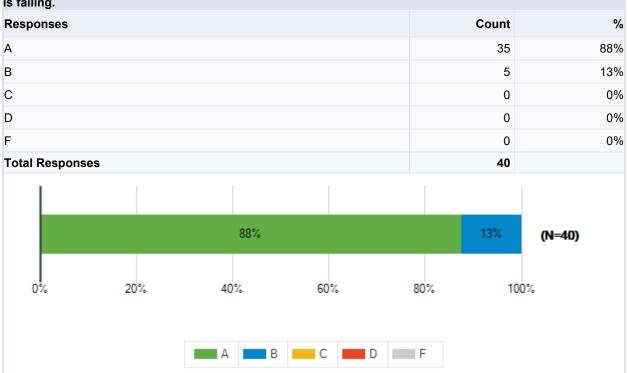
Survey Results

Dickinson Elementary

Lamar Consolidated ISD February 1 - 22, 2023



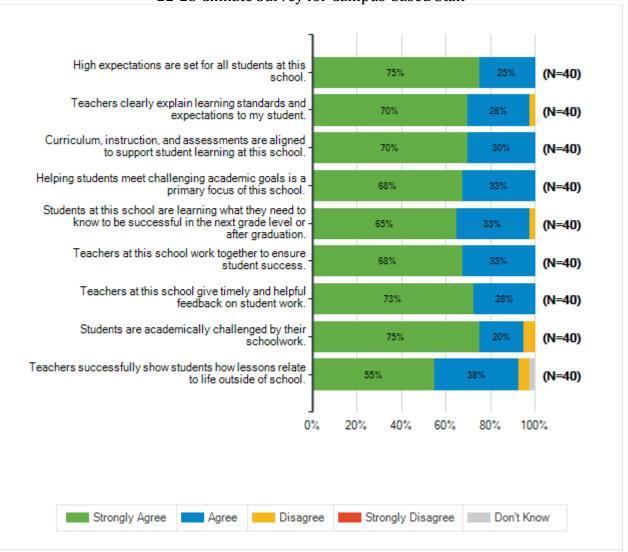
Students receive grades of A, B, C, D or F to report the quality of their work. What grade would you give the overall quality of the education at your school? On this scale, A represents outstanding, C is average and F is failing.



How strongly do you agree or disagree with each of the following statements?

Below are statements about the quality of education your students receive at this school. As you respond, please think about your experiences this school year.

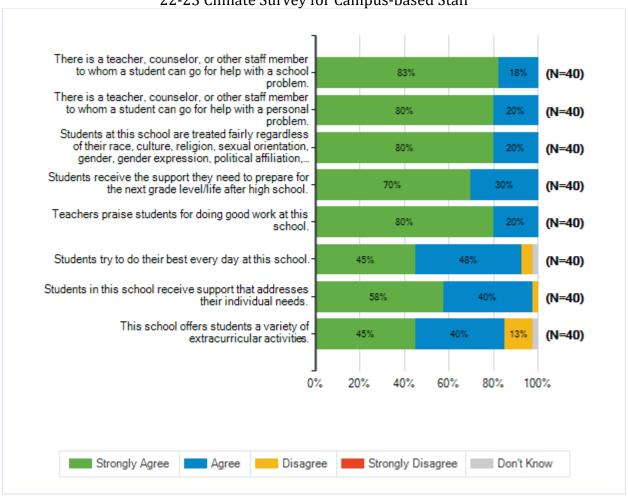
		Strongly Agree	Agree	Disagree	Strongly Disagree	Don't Know	Total Responses
	High expectations are set for	30	10	0	0	0	
(a)	High expectations are set for all students at this school.	75%	25%	0%	0%	0%	40
	Teachers clearly explain	28	11	1	0	0	
(b)	learning standards and expectations to my student.	70%	28%	3%	0%	0%	40
	Curriculum, instruction, and assessments are aligned to support student learning at this school.	28	12	0	0	0	
(c)		70%	30%	0%	0%	0%	40
	Helping students meet d) challenging academic goals is a primary focus of this school	27	13	0	0	0	
(d)		68%	33%	0%	0%	0%	40
	Students at this school are learning what they need to	26	13	1	0	0	
(e)	know to be successful in the next grade level or after graduation.	65%	33%	3%	0%	0%	40
	Teachers at this school work	27	13	0	0	0	
(f)	together to ensure student success.	68%	33%	0%	0%	0%	40
	Teachers at this school give	29	11	0	0	0	
(g)	timely and helpful feedback on student work.	73%	28%	0%	0%	0%	40
	Students are academically	30	8	2	0	0	
(h)	challenged by their schoolwork.	75%	20%	5%	0%	0%	40
	Teachers successfully show	22	15	2	0	1	
(i)	students how lessons relate to life outside of school.	55%	38%	5%	0%	3%	40



How strongly do you agree or disagree with each of the following statements?

Below are statements about the support students receive at school. As you respond, please think about your experiences this school year.

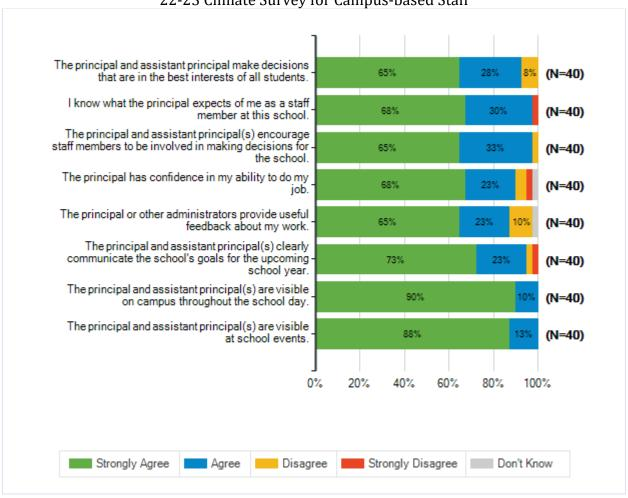
yo	ur experiences this school ye						
		Strongly Agree	Agree	Disagree	Strongly Disagree	Don't Know	Total Responses
	There is a teacher, counselor, or other staff member to whom a student can go for help with a school problem.	33	7	0	0	0	
(a)		83%	18%	0%	0%	0%	40
	There is a teacher, counselor, or other staff member to whom a student can go for help with a personal problem.	32	8	0	0	0	
(b)		80%	20%	0%	0%	0%	40
	Students at this school are treated fairly regardless of their race, culture, religion, sexual orientation, gender, gender expression, political affiliation, physical appearance or ability.	32	8	0	0	0	
(c)		80%	20%	0%	0%	0%	40
	Students receive the support they need to prepare for the next grade level/life after high school.	28	12	0	0	0	
(d)		70%	30%	0%	0%	0%	40
	Teachers praise students for	32	8	0	0	0	
(e)	doing good work at this school.	80%	20%	0%	0%	0%	40
	Students try to do their heat	18	19	2	0	1	
(f)	Students try to do their best every day at this school.	45%	48%	5%	0%	3%	40
	Students in this school	23	16	1	0	0	
(g)	receive support that addresses their individual needs.	58%	40%	3%	0%	0%	40
	This school offers students a	18	16	5	0	1	
(h)	variety of extracurricular activities.	45%	40%	13%	0%	3%	40

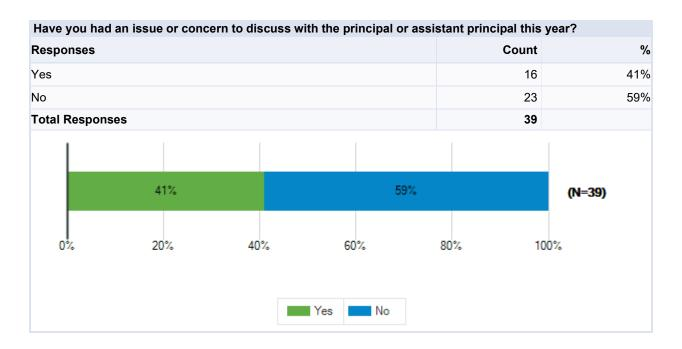


How strongly do you agree or disagree with each of the following statements?

Below are statements related to your school's leadership. As you respond, please think about your experiences this school year.

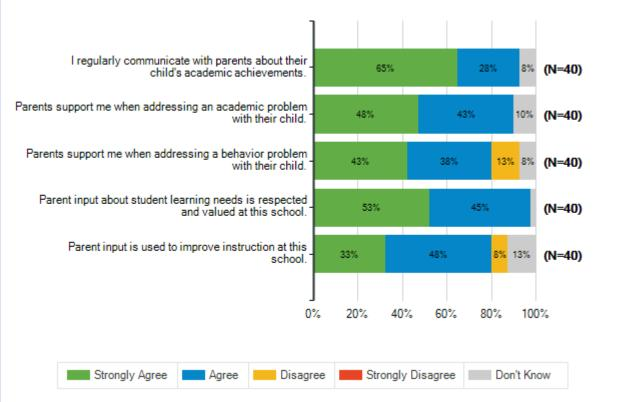
		Strongly Agree	Agree	Disagree	Strongly Disagree	Don't Know	Total Responses
	The principal and assistant principal make decisions that	26	11	3	0	0	
(a)		65%	28%	8%	0%	0%	40
	I know what the principal	27	12	0	1	0	
(b)	expects of me as a staff member at this school.	68%	30%	0%	3%	0%	40
, ,	The principal and assistant principal(s) encourage staff members to be involved in making decisions for the school.	26	13	1	0	0	
(c)		65%	33%	3%	0%	0%	40
	The principal has confidence in my ability to do my job.	27	9	2	1	1	
(d)		68%	23%	5%	3%	3%	40
	The principal or other	26	9	4	0	1	
(e)	administrators provide useful feedback about my work.	65%	23%	10%	0%	3%	40
	The principal and assistant principal(s) clearly	29	9	1	1	0	
(f)	communicate the school's goals for the upcoming school year.	73%	23%	3%	3%	0%	40
	The principal and assistant principal(s) are visible on	36	4	0	0	0	
(g)	campus throughout the school day.	90%	10%	0%	0%	0%	40
	The principal and assistant	35	5	0	0	0	
(h)	principal(s) are visible at school events.	88%	13%	0%	0%	0%	40





he or she was available to lk to you.	13			Disagree		Responses
lk to you.		3	0	0	0	
•	81%	19%	0%	0%	0%	16
he or she was courteous	12	4	0	0	0	
nd listened to your oncerns.	75%	25%	0%	0%	0%	16
he or she responded to	12	3	1	0	0	
our concerns in a ofessional manner.	75%	19%	6%	0%	0%	16
he or she resolved your	9	4	2	0	1	
ncerns.	56%	25%	13%	0%	6%	16
		ened to your				(N=16) (N=16)
		concerns.	7.	7.0	25%	N=10)
he or she respon			75	5%	19% 6% ((N=16)
he or she	e resolved yo	ur concerns	56%	251	% 13% 6% ((N=16)
		000	20%	100/ 000/	00% 100%	
		0%	20% 4	ш% 60%	δU% 100%	+
)	he or she responded to ur concerns in a ofessional manner. he or she resolved your neerns. he or she was court he or she responded.	he or she responded to ur concerns in a offessional manner. he or she resolved your neerns. 12 75% 9 56% he or she was available to he or she was courteous and list he or she responded to your coprofession	he or she responded to ur concerns in a offessional manner. 12	he or she responded to ur concerns in a offessional manner. 12 3 1 75% 19% 6% he or she resolved your neerns. 9 4 2 56% 25% 13% he or she was available to talk to you. he or she was courteous and listened to your concerns. he or she responded to your concerns in a professional manner. he or she resolved your concerns. he or she resolved your concerns.	he or she responded to ur concerns in a offessional manner. 12	he or she responded to ur concerns in a offessional manner. 12

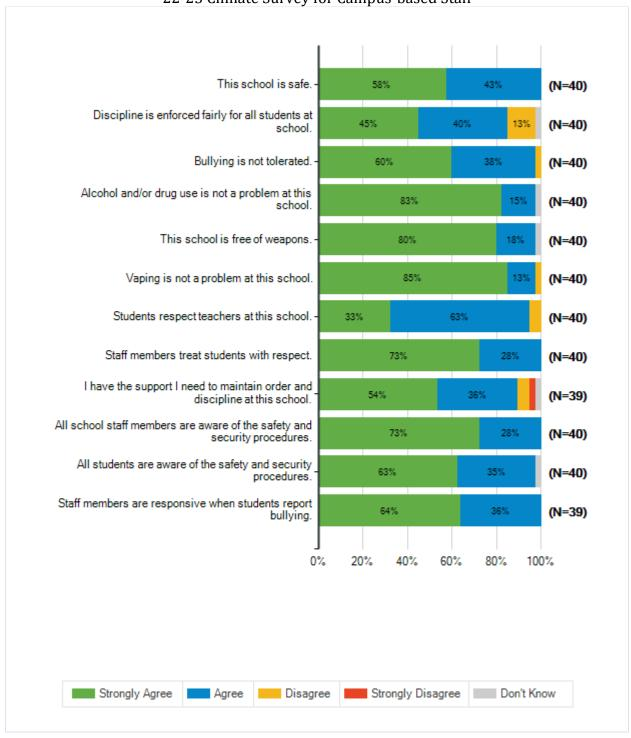
How strongly do you agree or disagree with each of the following statements? Below are statements related to family engagement. As you respond, please think about your experiences this school year. **Strongly** Strongly Total **Agree** Disagree **Don't Know** Disagree **Agree** Responses 26 0 3 11 0 I regularly communicate with (a) parents about their child's 40 65% 0% 0% 8% 28% academic achievements. 19 17 0 0 4 Parents support me when (b) addressing an academic 40 48% 0% 0% 10% 43% problem with their child. 17 15 5 0 3 Parents support me when (c) addressing a behavior 40 13% 43% 38% 0% 8% problem with their child. 21 18 0 1 Parent input about student (d) learning needs is respected 40 53% 0% 45% 0% 3% and valued at this school. 0 13 19 3 5 Parent input is used to (e) improve instruction at this 40 33% 48% 8% 0% 13% school.



How strongly do you agree or disagree with each of the following statements?

Below are statements related to safety and behavior. As you respond, please think about your experiences this school year.

this	s school year.						
		Strongly Agree	Agree	Disagree	Strongly Disagree	Don't Know	Total Responses
		23	17	0	0	0	
(a)	This school is safe.	58%	43%	0%	0%	0%	40
	Discipline is enforced fairly for	18	16	5	0	1	
(b)	all students at school.	45%	40%	13%	0%	3%	40
		24	15	1	0	0	
(c)	Bullying is not tolerated.	60%	38%	3%	0%	0%	40
	Alcohol and/or drug use is not	33	6	0	0	1	
(d)	Alcohol and/or drug use is not a problem at this school.	83%	15%	0%	0%	3%	40
	This school is free of	32	7	0	0	1	
(e)	weapons.	80%	18%	0%	0%	3%	40
	Vaping is not a problem at this school.	34	5	1	0	0	
(f)		85%	13%	3%	0%	0%	40
	Students respect teachers at	13	25	2	0	0	
(g)	this school.	33%	63%	5%	0%	0%	40
	Staff members treat students	29	11	0	0	0	
(h)	with respect.	73%	28%	0%	0%	0%	40
	I have the support I need to	21	14	2	1	1	
(i)	maintain order and discipline at this school.	54%	36%	5%	3%	3%	39
	All school staff members are	29	11	0	0	0	
(j)	aware of the safety and security procedures.	73%	28%	0%	0%	0%	40
	All students are aware of the	25	14	0	0	1	
(k)	safety and security procedures.	63%	35%	0%	0%	3%	40
	Staff members are	25	14	0	0	0	
(I)	responsive when students report bullying.	64%	36%	0%	0%	0%	39



How strongly do you agree or disagree with each of the following statements? Below are statements about how your school operates. As you respond, please think about your experiences this school year. **Strongly** Strongly Total **Agree** Disagree **Don't Know** Disagree **Agree** Responses 18 20 0 1 (a) My instructional materials are in good condition. 40 45% 50% 3% 0% 3% I have the materials I need — 14 16 9 0 1 (b) such as textbooks, computers 40 35% 40% 23% 0% 3% and visual aids — to effectively teach my classes. 18 16 6 0 0 (c) My school is kept clean. 40 45% 0% 40% 15% 0% This school is well-20 16 3 1 0 maintained, with working air (d) conditioning and heat, 40 3% 0% 50% 40% 8% adequate lighting, and wellkept grounds. My instructional materials are in good condition. -45% 50% (N=40)I have the materials I need - such as textbooks. computers and visual aids - to effectively teach my 35% (N=40)My school is kept clean. -45% 15% (N=40)This school is well-maintained, with working air conditioning and heat, adequate lighting, and-50% (N=40)well-kept grounds. 0% 20% 40% 60% 80% 100% Agree Strongly Agree Disagree Strongly Disagree Don't Know

How strongly do you agree or disagree with each of the following statements? Below are statements related to faculty relations and support. As you respond, please think about your experiences this school year. **Strongly** Strongly Total Agree Disagree **Don't Know** Disagree **Agree** Responses 25 15 0 0 0 Collaboration is encouraged (a) among teachers and staff at 40 63% 38% 0% 0% 0% this school. 27 12 1 I feel respected and 0 0 (b) supported by the principal 40 and other administrators at 68% 30% 0% 3% 0% this school. 29 10 1 0 0 I feel respected and (c) supported by other teachers 40 73% 0% 25% 3% 0% at this school. 27 10 0 1 (d) I enjoy working at this school. 40 68% 25% 5% 0% 3% Collaboration is encouraged among teachers and staff 63% (N=40)at this school. I feel respected and supported by the principal and 68% (N=40)other administrators at this school. I feel respected and supported by other teachers at 73% (N=40)this school. I enjoy working at this school. 68% (N=40)0% 20% 40% 60% 80% 100%

Strongly Agree

Agree

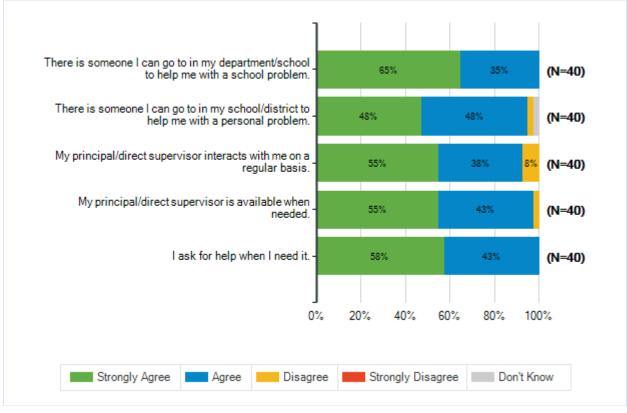
Disagree

Strongly Disagree

Don't Know

How strongly do you agree or disagree with each of the following statements? Below are additional statements about staff support. As you respond, please think about your experiences this school year. Strongly Agree Disagree Strongly Disagree Don't Know Responses

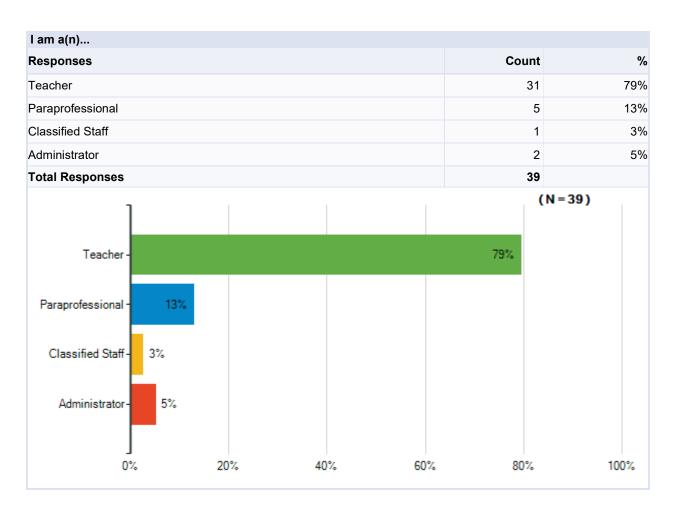
		Strongly Agree	Agree	Disagree	Strongly Disagree	Don't Know	Total Responses
	There is someone I can go to in my department/school to help me with a school problem.	26	14	0	0	0	
(a)		65%	35%	0%	0%	0%	40
	There is someone I can go to	19	19	1	0	1	
(b)	in my school/district to help me with a personal problem.	48%	48%	3%	0%	3%	40
	My principal/direct supervisor interacts with me on a regular basis.	22	15	3	0	0	
(c)		55%	38%	8%	0%	0%	40
	My principal/direct supervisor	22	17	1	0	0	
(d)	My principal/direct supervisor is available when needed.	55%	43%	3%	0%	0%	40
	I ask for help when I need it.	23	17	0	0	0	
(e)		58%	43%	0%	0%	0%	40



How strongly do you agree or disagree with each of the following statements? Below are additional statements about the professional development you have received throughout your time with Lamar CISD. **Strongly** Strongly Total **Agree** Disagree **Don't Know Agree** Disagree Responses 21 7 0 11 1 LCISD offers quality (a) professional development 40 28% 53% 18% 3% 0% opportunities. I have been provided with professional development 13 23 4 0 0 (b) opportunities and/or training to meet the current 40 10% 0% 0% 33% 58% requirements and expectations of my job. 0 0 20 16 3 I feel prepared to meet the 39 needs of my students. 51% 0% 41% 8% 0% 18 15 6 1 0 I am provided resources to (d) meet the needs of my 40 45% 38% 3% 0% 15% students. LCISD offers quality professional development 28% 53% 18% (N=40)opportunities. I have been provided with professional development opportunities and/or training to meet the current -33% 58% (N=40)requirements and expectations of my job. I feel prepared to meet the needs of my students. -41% 51% (N=39)I am provided resources to meet the needs of my 45% 38% 15% (N=40)students. 0% 20% 40% 60% 80% 100% Strongly Agree Disagree Strongly Disagree Don't Know Agree

Overall Perceptions of Equity Thinking about Lamar CISD, how strongly do you agree or disagree with each of the following statements? **Strongly** Strongly **Total** Agree Disagree **Don't Know** Agree Disagree Responses 22 16 1 0 1 All students have equitable (a) access and opportunity to 40 55% 40% 3% 0% 3% succeed. 2 15 13 0 10 The district distributes (b) resources equitably to all 40 38% 33% 5% 0% 25% schools in the district. The district equitably 21 14 0 0 5 represents students and (c) families of diverse 40 53% 35% 0% 0% 13% backgrounds. 19 15 0 5 1 (d) The district treats students equitably. 40 48% 38% 3% 0% 13% 18 0 16 0 6 Curriculum materials are 40 culturally diverse. 45% 40% 0% 0% 15% All students have equitable access and opportunity to 55% 40% (N=40)succeed. The district distributes resources equitably to all 38% 33% 25% (N=40)schools in the district. The district equitably represents students and 53% 13% (N=40)families of diverse backgrounds. The district treats students equitably. -48% 38% 13% (N=40)Curriculum materials are culturally diverse. -45% 40% 15% (N=40)0% 20% 40% 60% 80% 100% Strongly Agree Agree Disagree Strongly Disagree Don't Know

Culture and Climate Thinking about your school, how strongly do you agree or disagree with each of the following statements? Strongly Strongly Total Agree Disagree **Don't Know** Agree Disagree Responses School leaders and staff at 30 10 0 0 0 (a) my student's school are welcoming to families of all 40 75% 25% 0% 0% 0% cultures. School leaders and staff at 29 0 0 11 0 my student's school are 40 welcoming to families of all 73% 28% 0% 0% 0% economic backgrounds. School leaders and staff at 31 9 0 0 0 my student's school are welcoming to families of all 40 78% 23% 0% 0% 0% races/ethnicities. School leaders and staff at 30 10 0 0 0 my student's school are welcoming to families of all 40 75% 25% 0% 0% 0% religions. School leaders and staff at 31 9 0 0 0 my student's school are (e) welcoming to families who 40 78% 23% 0% 0% 0% speak languages other than English. School leaders and staff at my student's school are 75% 25% (N=40)welcoming to families of all cultures. School leaders and staff at my student's school are 73% 28% (N=40)welcoming to families of all economic backgrounds. School leaders and staff at my student's school are 78% (N=40)welcoming to families of all races/ethnicities. School leaders and staff at my student's school are 75% 25% (N=40)welcoming to families of all religions. School leaders and staff at my student's school are welcoming to families who speak languages other than-78% (N=40)English. 0% 20% 40% 60% 80% 100% Strongly Agree Agree Disagree Strongly Disagree Don't Know

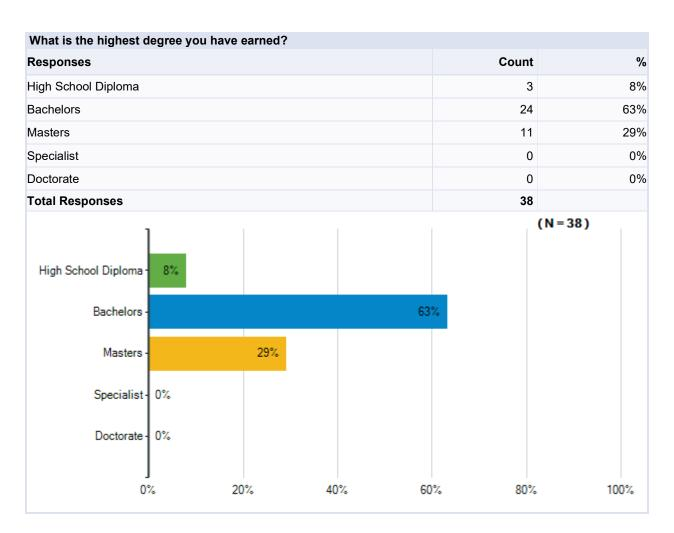


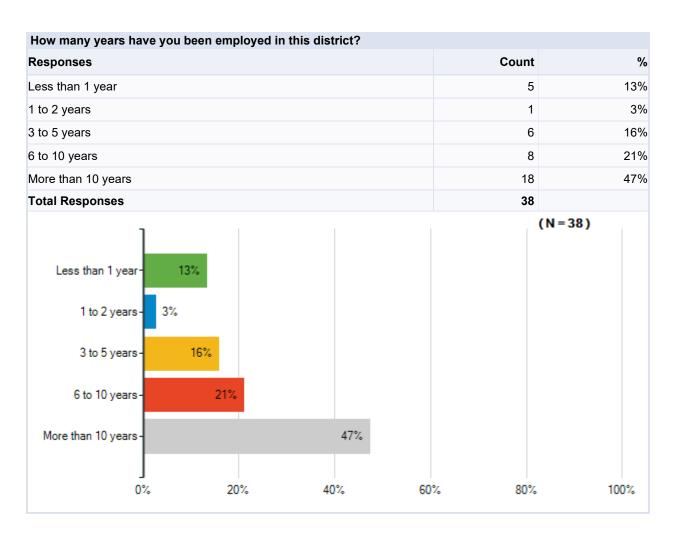
Responses			Count	%
Pre-Kindergarten			0	0%
Kindergarten			7	29%
Grade 1			9	38%
Grade 2				
			10	42%
Grade 3			10	42%
Grade 4			9	38%
Grade 5			8	33%
Grade 6			0	0%
Grade 7			0	0%
Grade 8			0	0%
Grade 9			0	0%
Grade 10			0	0%
Grade 11			0	0%
Grade 12			0	0%
Total Unique Responses			24	
Total Responses			53	
Pre-Kindergarten - 0% Kindergarten - 0% Kindergarten - 0% Grade 1 - 07 Grade 2 - 07 Grade 4 - 07 Grade 5 - 0% Grade 7 - 0% Grade 8 - 0% Grade 9 - 0% Grade 10 - 0% Grade 11 - 0%	29%	38% 42% 38%	(N	= 24)
Grade 12 - 0%				
I				

Note: Multiple answers per participant possible. Percentages added may exceed 100 since a participant may select more than one answer for this question.

4.5	%
15	63%
16	67%
15	63%
16	67%
0	0%
1	49
2	8%
3	13%
1	4%
0	0%
0	0%
1	49
24	.,
70	
(N=24	,
	80%

Note: Multiple answers per participant possible. Percentages added may exceed 100 since a participant may select more than one answer for this question.





Responses		Count	%
Asian		1	3%
Native Hawaiian or Pacific Islander		0	0%
Black or African American	0	0%	
Multi-Racial	1	3%	
Hispanic or Latino		5	14%
White		29	81%
American Indian and Alaska Native		0	0%
Total Responses		36	
Asian - Native Hawaiian or Pacific Islander - Black or African American- Multi-Racial- Hispanic or Latino-			
White-		81%	
			T I

0%

20%

40%

80%

100%

60%